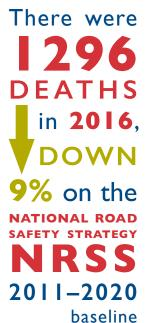
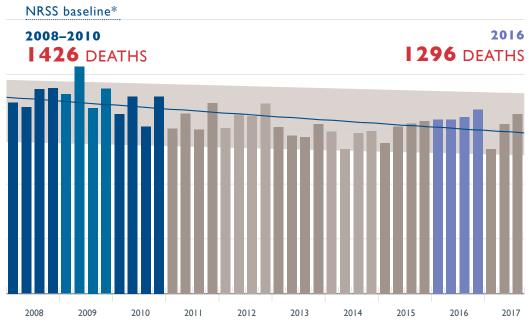
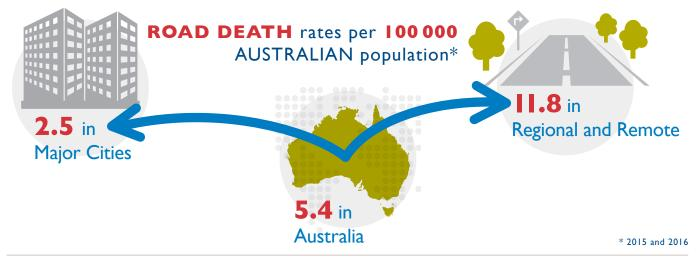
ROAD SAFETY IN AUSTRALIA



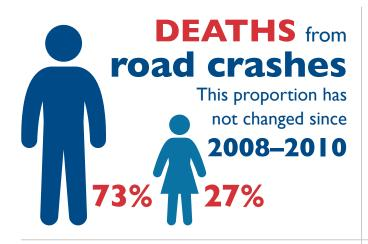


* Average annual number during the three-year period 2008 to 2010



ROAD DEATHS by AGE







of all crashes on regional and remote roads

* 2015 and 2016

Most FATAL crashes on regional and remote roads occur in high-speed zones

≥I00km/h

No significant change in 6 YEARS



Alcohol involvement in **FATAL** crashes has trended down over last 6 years

0.05 \bigcirc

But is still a factor in 25%* of FATAL crashes on remote roads

* Excludes Victoria and Western Australia

In major cities half of all DEATHS are vulnerable road users

In 2008-10







2015/16 average

Vulnerable road user DEATHS as a proportion of all ROAD DEATHS has increased in major cities, regional and remote areas



66% of **ROAD DEATHS** occur in regional and remote areas*

* 2015 and 2016 data





In 2016 the proportion of **ROAD DEATHS** from **crashes** involving drug-impaired drivers or motorcycle riders **INCREASED 60%** since 2012 across 5 jurisdictions